

- COTTON
- COCUDAKL
- KAPAS

Kedia Stock & Commodities Research Pvt. Ltd.





Cotton Complex

Commodity	Expiry	Open	High	Low	Close	% Change
COTTONCANDY	30-Sep-24	58000.00	58000.00	58000.00	58000.00	0.43
COCUDAKL	20-Sep-24	3,567.00	3,589.00	3,516.00	3,546.00	0.34
COCUDAKL	20-Dec-24	3,017.00	3,026.00	2,985.00	2,990.00	0.34
		\	/-			
KAPAS	30-Apr-25	1,616.00	1,635.00	1,616.00	1,621.00	0.37

International Rates

Commodity	Price	Open	High	Low	% Chg
US COTTON	70.00	69.92	70.00	69.88	0.07
ZCE COTTON	13595.00	13580.00	13660.00	13540.00	0.00
ZCE COTTON YARN	19360.00	19300.00	19445.00	19235.00	-0.72
USDINR	84.02	84.02	83.91	83.94	-0.12

Cottoncandy prices rose by 0.57% yesterday, closing at ₹58,020, driven by concerns over reduced acreage in the current kharif cropping season. The area under cotton cultivation has decreased by approximately 9% to 110.49 lakh hectares (lh) compared to 121.24 lh last year, with the Cotton Association of India (CAI) projecting an even lower total acreage of around 113 lh for this year, down from 127 lh in the previous year. This reduction is largely attributed to farmers shifting to other crops due to lower yields and high production costs. The CAI has also highlighted a tighter cotton balance sheet for the upcoming season, driven by higher-than-expected exports to Bangladesh, which have surged from 15 lakh bales to 28 lakh bales. India's cotton production and consumption for 2023-24 are both estimated at around 325 lakh bales. However, the gap created by higher exports and imports will tighten the availability of cotton stocks, with an estimated 70 lakh bales available for consumption up to September 30. If the new crop is delayed, this could further strain supply for mills. Globally, the 2024/25 cotton balance sheet shows reductions across production, consumption, and stock levels, with world production down by 2.6 million bales due to lower output in the United States and India. Consumption has also decreased, particularly in China, leading to a reduction in world ending stocks to 77.6 million bales. Technically, the Cottoncandy market is experiencing fresh buying, with open interest increasing by 0.57%. The price finds immediate support at ₹57,940, with further support at ₹57,870. On the upside, resistance is likely at ₹58,090, with potential testing of ₹58,170 if the upward momentum continues.

Disclaimer: http://bit.ly/2ziDavw











Spot Rates

Commodity	Location	Price	% Chg
29 mm Cotton	राजकोट	27,343.50	-0.33
29 mm Cotton	कादी	27,130.20	-0.66

Open Interest Snapshot

Commodity	Expiry	% Change	% Oi Change	Oi Status
COTTONCANDY	30-Sep-24	0.43	-0.57	Short Covering

Technical Chart



BUY COTTONCANDY SEP @ 57700 SL 57400 TGT 58200-58600. MCX


Trading Levels


Commodity	Expiry	Close	R2	R1	PP	\$1	\$2
COTTONCANDY	30-Sep-24	58000.00	58000.00	58000.00	58000.00	58000.00	58000.00

Disclaimer: http://bit.ly/2ziDavw

kediaadvisory.com











Spot Rates

Commodity	Location	Price	% Chg
Cotton Seed Oilcake	आकोला	3,268.65	-0.47
Cotton Seed Oilcake	कादी	3,257.45	-0.13

Open Interest Snapshot

Commodity	Expiry	% Change	% Oi Change	Oi Status
COCUDAKL	20-Sep-24	0.34	-4.31	Short Covering
COCUDAKL	20-Dec-24	0.34	3.89	Fresh Buying

Technical Chart



SELL COCUDAKL SEP @ 3580 SL 3640 TGT 3500-3450. NCDEX

Trading Levels


Commodity	Expiry	Close	R2	R1	PP	\$1	\$2
COCUDAKL	20-Sep-24	3,546.00	3623.00	3550.00	3550.00	3511.00	3477.00
COCUDAKL	20-Dec-24	2,990.00	3041.00	3000.00	3000.00	2974.00	2959.00

Disclaimer: http://bit.ly/2ziDavw













Spot Rates

Commodity	Location	Price	% Chg
Kapas	राजकोट	1,546.50	-0.61
Kapas	कादी	1,559.80	0.51

Open Interest Snapshot

Commodity	Expiry	% Change	% Oi Change	Oi Status
KAPAS	30-Apr-25	0.37	3.46	Fresh Buying

Technical Chart



SELL KAPAS APR @ 1630 SL 1645 TGT 1610-1600. NCDEX


Trading Levels


Commodity	Expiry	Close	R2	R1	PP	S 1	\$2
KAPAS	30-Apr-25	1,621.00	1643.00	1632.00	1624.00	1613.00	1605.00

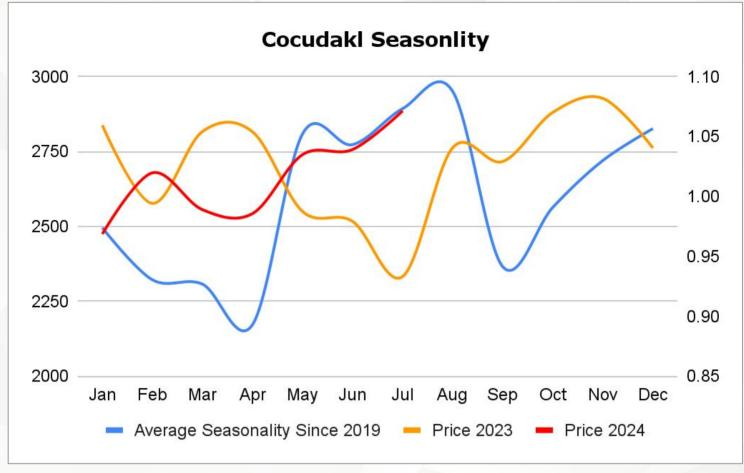
Disclaimer: http://bit.ly/2ziDavw

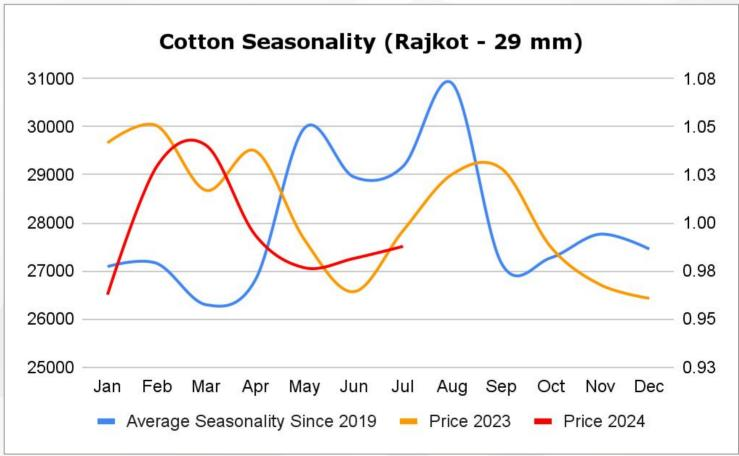














Disclaimer: http://bit.ly/2ziDavw











This Report is prepared and distributed by Kedia Stocks & Commodities Research Pvt Ltd. Our SEBI REGISTRATION NUMBER - INH000006156. for information purposes only. The recommendations, if any, made herein are expressions of views and/or opinions and should not be deemed or construed to be neither advice for the purpose of purchase or sale through KSCRPL nor any solicitation or offering of any investment /trading opportunity. These information/opinions/ views are not meant to serve as a professional investment guide for the readers. No action is solicited based upon the information provided herein. Recipients of this Report should rely on information/data arising out of their own investigations. Readers are advised to seek independent professional advice and arrive at an informed trading/investment decision before executing any trades or making any investments. This Report has been prepared on the basis of publicly available information, internally developed data and other sources believed by KSCRPL to be reliable. KSCRPL or its directors, employees, affiliates or representatives do not assume any responsibility for or warrant the accuracy, completeness, adequacy and reliability of such information/opinions/ views. While due care has been taken to ensure that the disclosures and opinions given are fair and reasonable, none of the directors, employees, affiliates or representatives of KSCRPL shall be liable for any direct, indirect, special, incidental, consequential, punitive or exemplary damages, including lost profits arising in any way whatsoever from the information/opinions/views contained in this Report. The possession, circulation and/or distribution of this Report may be restricted or regulated in certain jurisdictions by appropriate laws. No action has been or will be taken by KSCRPL in any jurisdiction (other than India), where any action for such purpose (s) is required. Accordingly, this Report shall not be possessed, circulated and/ or distributed in any such country or jurisdiction unless such action is in compliance with all applicable laws and regulations of such country or jurisdiction. KSCRPL requires such a recipient to inform himself about and to observe any restrictions at his own expense, without any liability to KSCRPL. Any dispute arising out of this Report shall be subject to the exclusive jurisdiction of the Courts in India.



KEDIA STOCKS & COMMODITIES RESEARCH PVT LTD

Mumbai, India

SEBI REGISTRATION NUMBER - INHO00006156

For more details, please contact: +91 93234 06035 / 96195 51022

Email: info@kediaadvisory.com

Regd.Off.: 1, 2, 3 & 4, 1st Floor, Tulip Bldg, Flower Valley Complex, Khadakpada Circle, Kalyan-(W), Mumbai-421301